

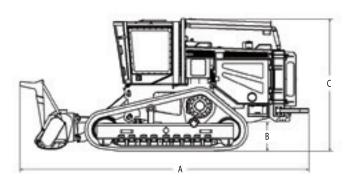
C450

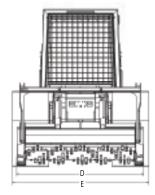


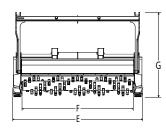
MULCHING is the ECOLOGICAL SOLUTION

# C450

The C450 is unique with its high drive track system along with industry leading productivity. The 450 hp engine delivers all the power needed for even the most extreme applications. Well recognized by pipe line construction contractors, it's the perfect machine for lease clearing, site preparation, right of way clearing and to mulch roots and stumps effectively.







#### **MACHINE**

A - Overall Length: 268 inches (680 cm)
B - Ground Clearance: 23 inches (58,5 cm)
C - Overall Height: 130 inches (330 cm)

**D - Overall Tractor Width:** 112 inches (284,5 cm)

MULCHER Seppi Starforst 250 (Hydraulic Tilt)

E - Overall Width Attachment: 111 inches (282 cm)

F - Working Width: 98 inches (249 cm)

G - Overall Height (pushbar fully retracted): 81 inches (206 cm)

## Specifications

#### **ENGINE**

Manufacturer & Model: John Deere, 6135 HF Non-Road Emission Standard: EPA Tier 3

Cylinders/Displacement: 6 cylinder/824 cu. In (13.5 L) SAE Net Rated Power at 2500 rpm: 450 Hp (331 Kw) Net Peak Torque @ 1400 rpm: 1353 Lb.-Ft. (1835 Nm) Air Cleaner: Precleaner & 2 stage air cleaner, dry type Fan: Variable speed and automatic reversible fan

#### **HYDRAULICS**

Number of pumps: 4

**Attachment:** One piston pump **Track:** Two piston pumps

Auxiliary function: One gear pump

**Filtration:** 10 micron screens on charge pumps. 25 micron screens on all other pumps and motors

### **ELECTRICAL**

Voltage: 12 volts

Battery Capacity: 950 CCA

Alternator: 140 Ah

Standard Light: 8 Halogen type (4 Front, 2 Side, 2 Rear)
UNDERCARRIAGE & GROUND PRESSURE
Chain Type & Size: Sealed and Lubricated, D5 type with

an elevated final drive design

Rollers, Bottom: 9 (D5 type) single and double flange tractor type

Roller, Upper: 1 (D5 type) single flange

**Track Shoe:** 30 in. (760 mm) single grouser with mud hole **Ground Pressure with Mulcher Head:** 5.8 Psi (0.41 kg/cm²) **Ground Pressure Crawler Tractor only:** 4.8 Psi (0.34 kg/cm²)

**Weight (Crawler & Mulcher):** 47,000 lbs (21,319 kg) **Weight (Crawler only):** 38,933 lbs (17,660 kg)

#### **SERVICEABILITY**

Fuel Tank: 211 gal. (800 L)

Hydraulic Reservoir: 100 gal. (380 L) Cooling System: 12 gal. (45 L)

**WINCH** 

**Optional:** 50,000 lbs (22,280 kg)

#### **TOP SPEED**

Motor: Two speed hydraulic motors

**Speed:** Variable speed from 0 to 5.0 mph (0 to 8.0 km/h)

C.M.I. reserves the right to change specifications, design and price of products described in this literature without notice. C.M.I and C 450 are registered trademarks of C.M.I. Danri inc. Printed in Canada.